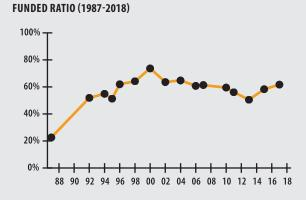
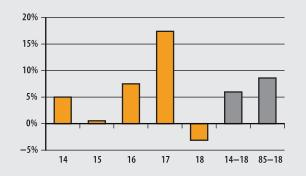
Plymouth County

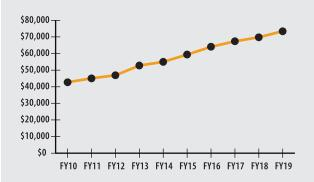
10 Cordage Park Circle Suite 234 Plymouth, MA 02360 Phone 508-830-1803 Fax 508-830-1875



INVESTMENT RETURN (2014-2018, 5 YEAR AND 34 YEAR AVERAGES)







INVESTMENT RETURN HISTORY

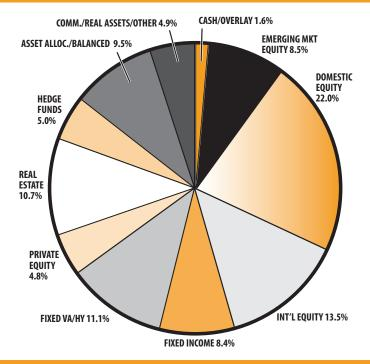
<u>34 years 2018</u>	<u>33 years 2017</u>	<u>32 years 2016</u>
8.75%	9.25%	9.00%
<u>10 years 2018</u>	<u>10 years 2017</u>	<u>10 years 2016</u>
8.70%	5.74%	4.82%
<u>5 years 2018</u>	<u>5 years 2017</u>	<u>5 years 2016</u>
4.49%	9.37%	8.47%

Board Members Thomas O'Brien*, James Harrington, John Sciara, Joseph McDonough, Mary Beth Carter *indicates Chairperson Board Administrator David Sullivan Board Meeting Generally the last Wednesday of the month at 9:00 am

ACTUARIAL

► Funded Ratio		61.7%
Date of Last Valuation		1/1/17
Actuary		Sherman
Assumed Rate of Return		8.00%
Funding Schedule		3.5% Increasing
Year Fully Funded		2029
Unfunded Liability		\$582.7 M
 Total Pension Appropriation (Fiscal 2019) 		\$73.4 M
	ACTIVE	RETIRED
Number of Members	5,815	3,968
Total Payroll/Benefit	\$265.0 M	\$93.7 M
Average Salary/Benefit	\$45,600	\$23,600
► Average Age	NA	72
Average Service	NA years	NA

ASSET ALLOCATION (12/31/18)



EARNED INCOME OF DISABILITY RETIREES (2017)

Number of Disability Retirees	299
Number Who Reported Earnings	99
Number of Excess Earners	3
Total Amount of Refund Due	\$36,056.98

▶ 2018 Return	- 6.53 %
▶ 2018 Market Value	\$939.6 M
▶ 2014-2018 (Annualized)	4.49 %
▶ 1985-2018 (Annualized)	8.75%